



TECHNICAL DATASHEET

VIKING

ESD & Technical Workbenches

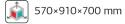
SKU: TT-02, TT-03, TT-04, GM-PS Gamma Movable Table



GM-PS Gamma movable table



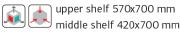




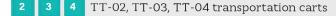




For ESD version with turquise (RAL 5021) edges, for technical version - with light gray edges. Shelves are not height adjustable. Can be additionally equipped with EPA-PS-GM power panel on the back side.



lower shelf 415x695 mm







Transportation carts are used for tools and components storage and transportation.

Metal carts are equipped with four 75 mm (for TT-02, TT-03 carts) or 125 mm (for TT-04 cart) casters, two of which are with brakes, and height adjustable shelves.

CODE			
	TT-02	TT-03	TT-04
Picture number	2	3	4
Dimensions (W×H×D):	470×990×840 mm	470×990×840 mm	615×1560×1270 mm
Quantity of shelves	2	3	4
Inner dimensions of a shelf	465×665 mm	465×665 mm	615×1270 mm
Usable area per shelf	405×605 mm	405×605 mm	555v1210 mm
Shelves height adjustment	140-800 mm	140-800 mm	165-1465 mm
Load capacity (kg)	100 kg	100 kg	100 kg

When ordering, please mention whether ESD or technical version, and whether dark grey RAL 7012 or light grey RAL 7035 color required.

WIDA GENERAL TRADING LLC







